IPv6 Deployments Is Security An Afterthought (again)?

Merike Kaeo

merike@doubleshotsecurity.com

www.doubleshotsecurity.com

RIPE61 - November 16, 2010 - Rome, Italy



Causes of Security Related Issues

- Protocol error
 - No one gets it right the first time
- Software bugs
 - Is it a bug or feature ?
- Active attack
 - Target control/management plane
 - Target data plane
 - More probable than you think !
- Configuration mistakes
 - Most common form of problem



What Can Intruders Do?

- Eavesdrop compromise routers, links, or DNS
- Send arbitrary messages (spoof IP headers and options)
- Replay recorded messages
- Modify messages in transit
- Write malicious code and trick people into running it
- Exploit bugs in software to 'take over' machines and use them as a base for future attacks



Security Services

- User Authentication / Authorization
- Device Authentication / Authorization
- Access Control (Packet Filtering)
- Data Integrity
- Data Confidentiality
- Auditing / Logging
- DoS Mitigation



What Is The Same / What Is Different

- Same for IPv4 and IPv6
 - Security Properties
 - Security Services
- Different for IPv6 Architectures
 - Protocol Operation
 - More Automation
 - Scalable Mobile Hosts
 - Potential Application Integration



What Needs To Be Considered

- Where is automation advantageous versus a security risk?
- How will IPv4 content be accessible?
 - Is NAT a security feature or a simple way of getting access to the global Internet (without paying for it)?
 - Where is an address translation capability required?
- Where are network-based security mitigation techniques reliably advantageous versus a hindrance?
- What technologies need to be made easier to deploy to be operationally viable?
- What security services are being used to adhere to security policy requirements but are instantiations of IPv4 architecture limitations?



IPv6 Automation

Protocol Capabilities

- Neighbor Discovery allows nodes to easily find one another
- Router Advertisements enable nodes to automatically create their own globally reachable IPv6 address

Security Issues

- Redirect attacks
- Denial-of-Service attacks
- Neighbor solicitation spoofing
- Neighbor advertisement spoofing
- Neighbor Unreachability Detection failure
- Duplicate Address Detection DoS attack



Architecture Considerations

- Addressing / Naming
 - What subnet boundaries make sense
 - your own network infrastructure
 - filtering considerations
 - Endpoint Identifier management
 - address automation vs obscurity vs auditability
 - DNS and DHCPv6 Considerations
- Native Routing vs Tunnels
- Management
- Security (Is This A Last Consideration In Practice?)



Required Host IPv6 Addresses

- Each host must assign the following addresses to identify itself:
 - Its link-local address for each interface
 - Any assigned unicast addresses
 - The loopback address
 - The all-nodes multicast address
 - Solicited-node multicast address for each assigned unicast or anycast address
 - Multicast addresses for all other group memberships



Stateless Address Autoconfiguration (SLAAC)

- RFC2462
- For autoconfiguration of IPv6 there are two options
 - Stateful (DHCPv6)
 - Stateless (via RA)
- For SLAAC this is done by combining address prefix advertised in the RA with the Interface ID
 - EUI-64 or RFC3041 (privacy addresses)
- Thought to help renumbering of a network
- Problem
 - How do I find a DNS server?
 - How do I send update to the DNS server?



Tunneling Considerations

- Manually configured tunnels are not scalable
- Automated tunnels require more diligence to provide effective security services
- Deployments of any transition technologies all require layered security models
 - Perform ingress firewall sanity checks
 - Log and audit tunneled traffic
 - Provide authentication where possible
 - Use IPsec where appropriate



IPv6 Security Enhancements

Fragmentation

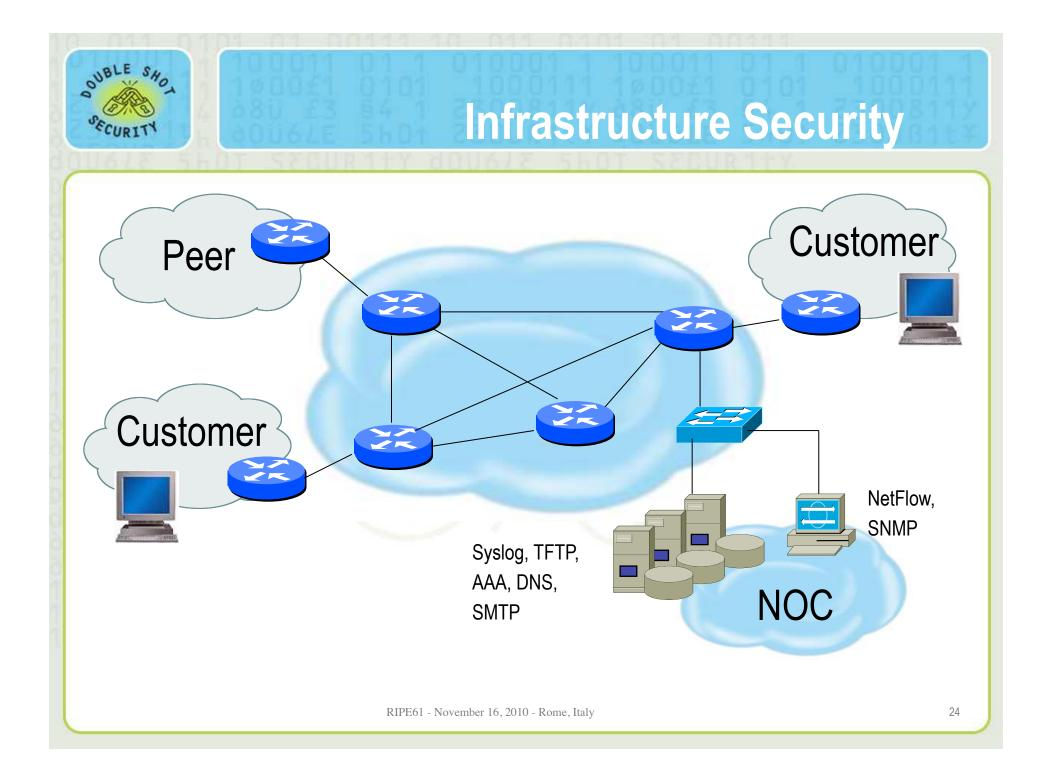
- Prohibited by intermediary devices
- Overlapping fragments are not allowed
- Devices must drop reassembled packets that are less than 1280 bytes

Broadcasts

- Removes concept of dedicated broadcasts
- Specific language to avoid ICMPv6 broadcast amplification attacks

IPsec

Defined into the base protocol spec





Fundamental Issues

- What is meant by Securing The Network?
- Design security into IPv6 networks that do not blindly mimic the current IPv4 architectures
 - Don't break working v4 infrastructure
 - Don't re-architect current problems and place limitations on IPv6 capabilities
- Requires some thought to policy
 - Where are you vulnerable today ?
 - What new application capabilities are possible with IPv6?
 - New risk assessment will help (re)define appropriate security policy
- Security policy will dictate which security measures to implement



IPv6 Security Theory vs Reality

- IPv6 has security built-in
 - Mostly based on mandate to implement IPsec
 - IPsec use was never fully defined in IPsec specs
 - Early implementations made it up
 - Configuration is still difficult and often operationally not optimal
 - IPv6 conformance testing doesn't necessarily require it
- IPv6 needs IPv4 security feature parity
 - Yes and No 😊



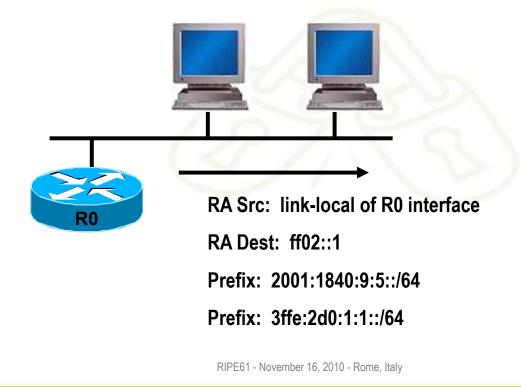
IPv6 Address Resolution

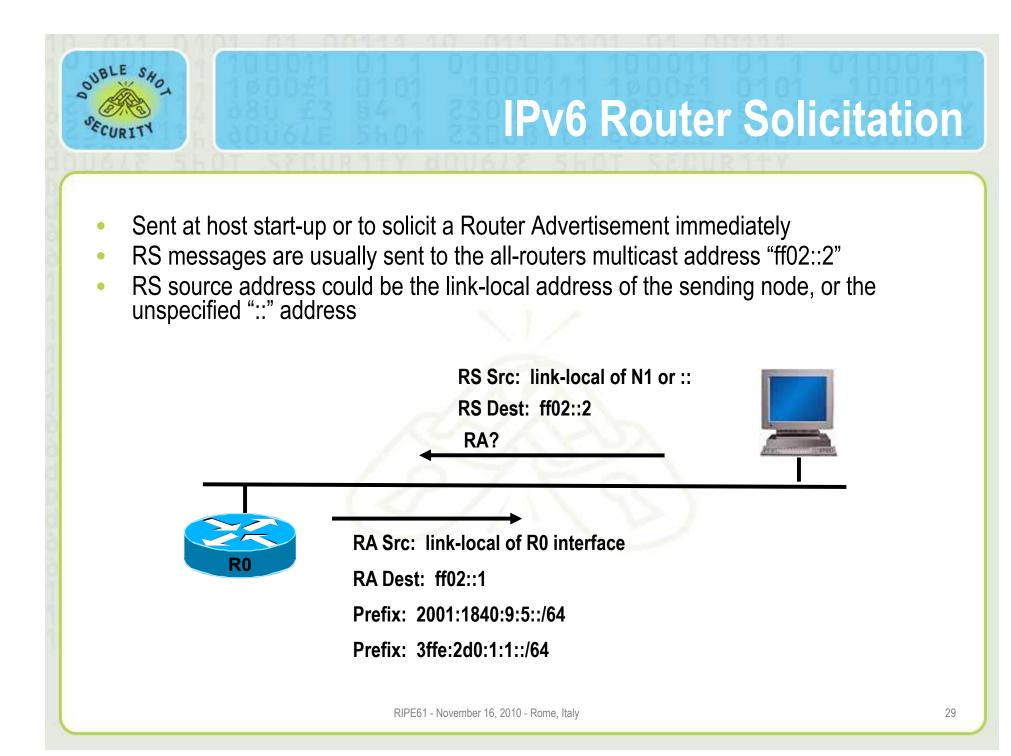
- Neighbor Discovery (ND) replaces the functionality of the Address Resolution Protocol in IPv4
- All ND messages are encapsulated using ICMP transport and are identified by ICMP types
- All ND messages have the hop limit field set to 255
- ND uses ICMPv6 to perform the following functions:
 - router discovery
 - prefix discovery
 - auto-configuration of addresses and other parameters
 - address renumbering
 - duplicate address detection (DAD)
 - neighbor unreachability detection (NUD)
 - link-layer address resolution
 - first-hop redirect



IPv6 Router Advertisement

- Sent periodically or in response to a Router Solicitation message
- Periodic RA's are sent to the all-nodes multicast address "ff02::1"
- RA messages contain information that inform the hosts about link information needed for auto-configuration

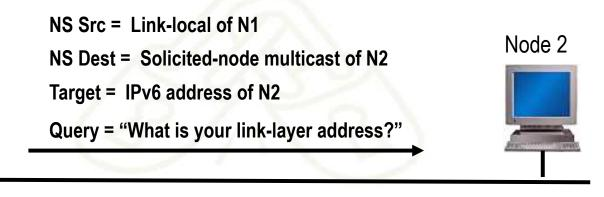






IPv6 Neighbor Solicitation

- Used by nodes for link-layer to IP-layer address resolution
- For link-layer address resolution, the solicited-node multicast address is used as the destination of the request (vs. broadcast in IPv4 ARP)
- Also used in the Duplicate Address Detection (DAD) and Neighbor Unreachability Detection (NUD) processes





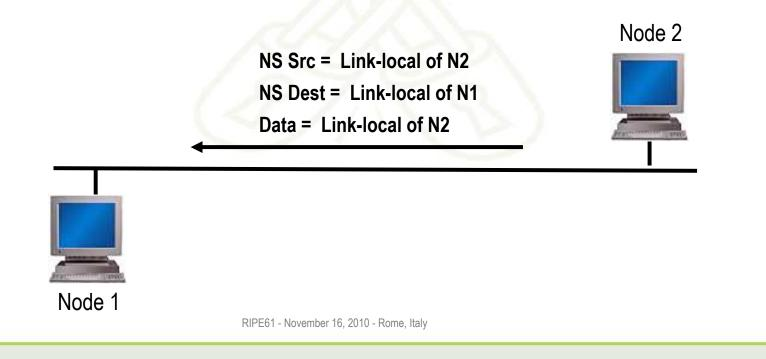
Node 1

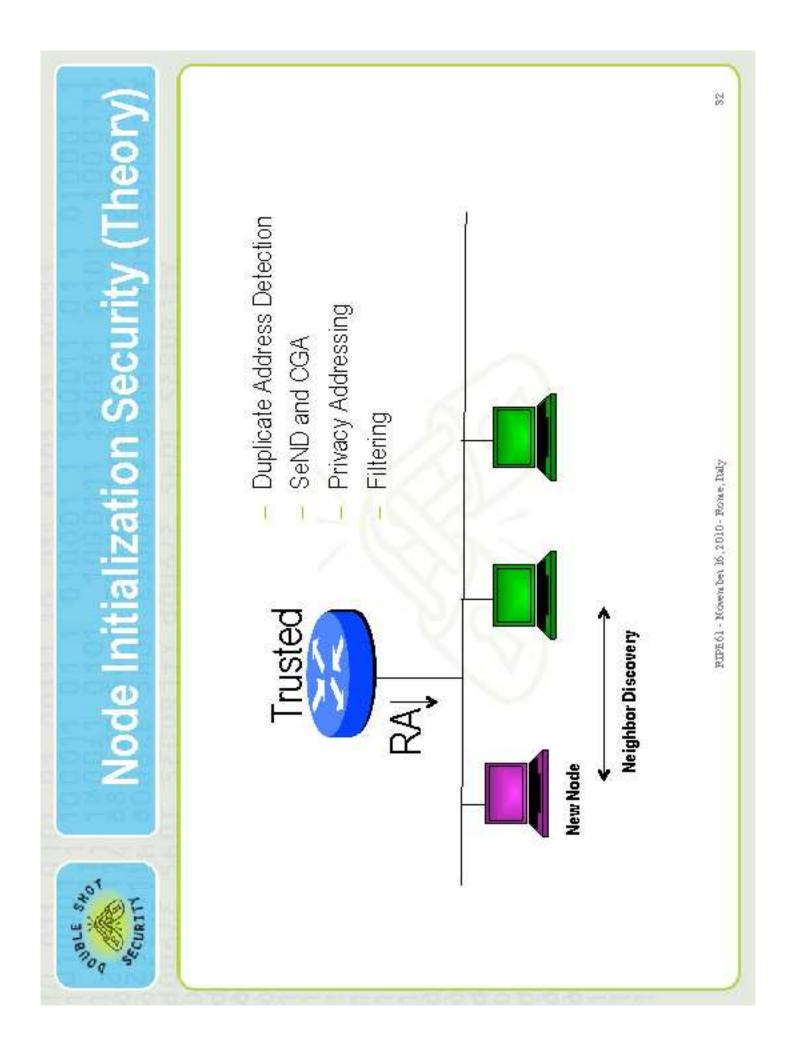
RIPE61 - November 16, 2010 - Rome, Italy

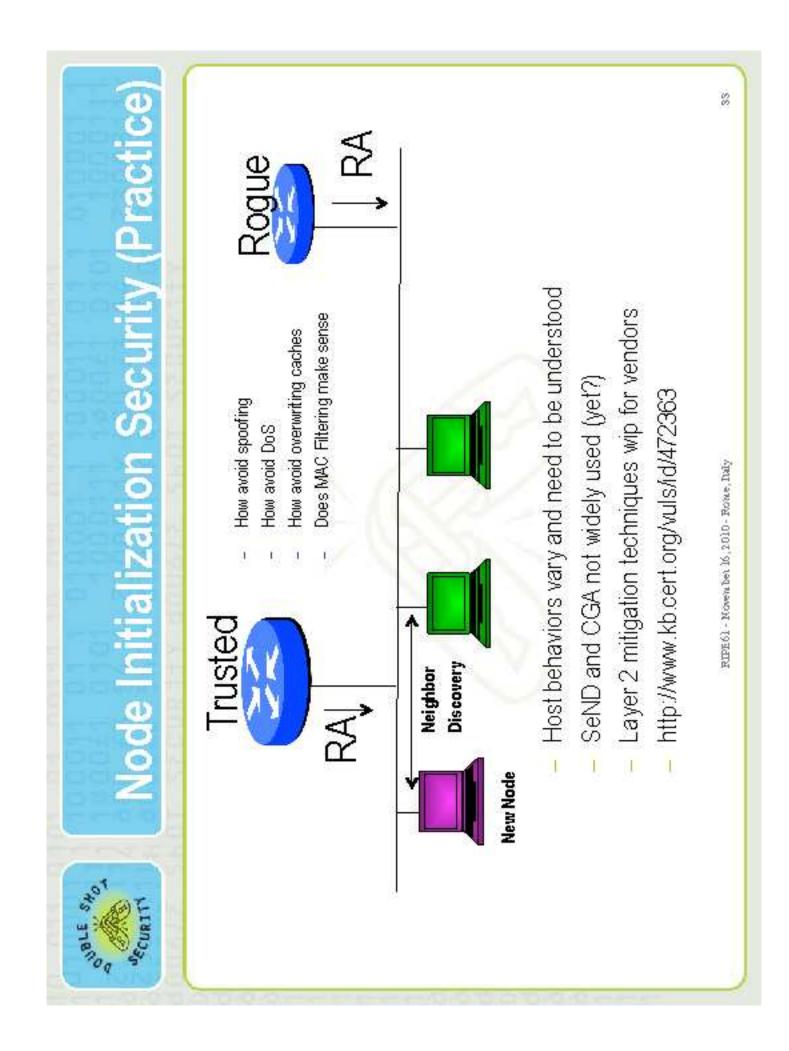


IPv6 Neighbor Advertisement

- Sent in response to an NS or unsolicited to propagate new information
- Neighbor Advertisements contain:
 - Router flag: to indicate whether this neighbor is a router
 - Solicited flag: to indicate whether this NA is in response to a NS
 - Override flag: to indicate whether this information should override an existing neighbor cache entry
- NA's in response to an address resolution request are unicast to the solicitor









SeND (Secure Neighbor Discovery)

- Hosts configured with trust anchors
- Trust anchor
 - Entity trusted to authorize routers to act as routers
 - Public key and associated parameters
 - Certification path solicitation and advertisement messages used to discover path to a trust anchor out-of-band
- Cryptographically generated addresses are used to make sure sender is 'owner' of claimed address (optional)
 - Interface identifier is generated by computing a cryptographic one-way hash from public key and associated parameters
- Public/private key pair is generated by all nodes before they can claim an address



SeND (Secure Neighbor Discovery)

- ND RSA public key signatures used to protect all messages
 - protects integrity of message
 - authenticates identity of sender
- Authority of public key is established by
 - authorization delegation process by using certificates
 - address ownership proof mechanism by using CGAs
- Replay protection through use of timestamp (multicast) and nonce (communicating pair)

OUBLE SHOL

SeND Capabilities

• SeND protects against:

- Spoofed Messages To Create False Entries In Neighbor Cache
- Neighbor Unreachability Detection Failure
- Duplicate Address Detection DoS Attack
- Router Solicitation and Advertisement Attacks
- Replay Attacks
- Neighbor Discovery DoS Attacks
- SeND does NOT:
 - Protect statically configured addresses
 - Protect addresses configured using fixed identifiers (I.e.EUI-64)
 - Provide confidentiality
 - Compensate for unsecured link-layer
 - No guarantee that payload packets came from node that used SEND



Node Global Addressing Security (Theory)

- Static addressing can be used
- Stateful Autoconfiguration
 - Requires use of a server to give hosts information
- Stateless Autoconfiguration
 - Requires no manual configuration of hosts
 - Minimal (if any) configuration on routers
- Privacy Addresses (rfc4941)
- Router Advertisements vs DHCPv6



Node Global Addressing Security (Practice)

- Statically defined addresses used for critical devices
- Privacy addresses are used by default by Vista
 - How do you correlate IPv6 address to log info?
- Router Advertisement
 - Relying on unauthenticated broadcast packet to determine where host should send traffic to

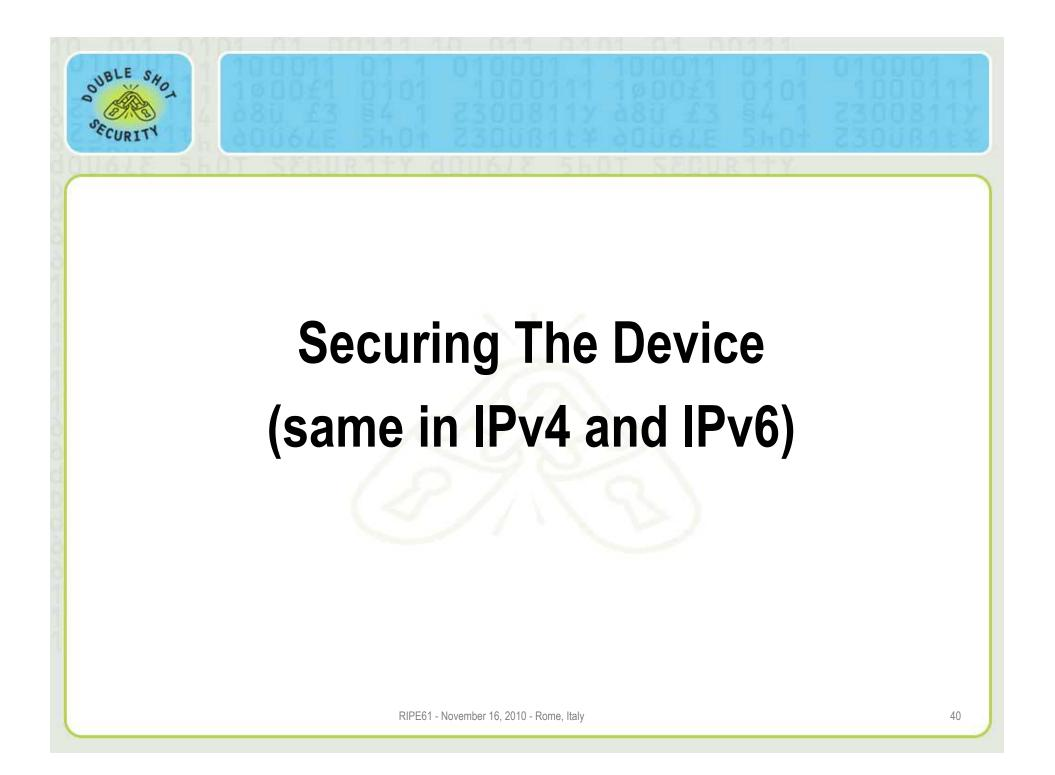
• DHCPv6

 Can send requests to local LAN before get an RA message telling you to do so. This requires manual configuration on host



Better RA/DHCPv6 Filtering Needed

- Networks with visitors have shown a serious problem with rogue RA and DHCP servers
 - Networks with visitors that use either RA or DHCPv6 for address assignment will have the exact same problem if someone comes along with a rogue server
- Features needed to limit where RA messages and DHCPv6 messages can be sent from
 - Allow RA messages only from routers, and DHCPv6 responses only from DHCPv6 servers
- Some Ethernet equipment has the ability to filter on Ethernet source/destination
 - Only allow messages to the all routers multicast address to go to the switch interfaces that have routers on them
 - Only allow messages to the all DHCPv6 servers multicast address to go to the switch interfaces that have DHCPv6 servers or relays on them



OUBLE SHOL

Device Access

Console Port

- Access via cable connected to the serial port
- Only access to password recovery functions
- Auxiliary Port
 - Generally used for out of band (OOB) access
 - Also used for connecting to other console ports
- Virtual TTY (VTY)
 - Default access is via 'telnet'
- HTTP
- TFTP
- SNMP

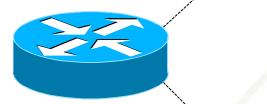


Access Control Best Practices

- Set passwords to something not easily guessed
- Use single-user passwords (avoid group passwords)
- Encrypt the passwords in the configuration files
- Use different passwords for different privilege levels
- Use different passwords for different modes of access



Secure Access with Passwords and Logout Timers



line console 0 login password *console-pw* exec-timeout 1 30 line vty 0 4 login password *vty-pw* exec-timeout 5 00

enable secret *enable-secret* username merike secret *merike-secret*



Never Leave Passwords in Clear-Text

- service password-encryption command
- password command
 - Will encrypt all passwords on the Cisco IOS with Cisco-defined encryption type "7"
 - Use "command password 7 <password>" for cut/paste operations
 - Cisco proprietary encryption method
- secret command
 - Uses MD5 to produce a one-way hash
 - Cannot be decrypted
 - Use "command secret 5 <password>" to cut/paste another "enable secret" password



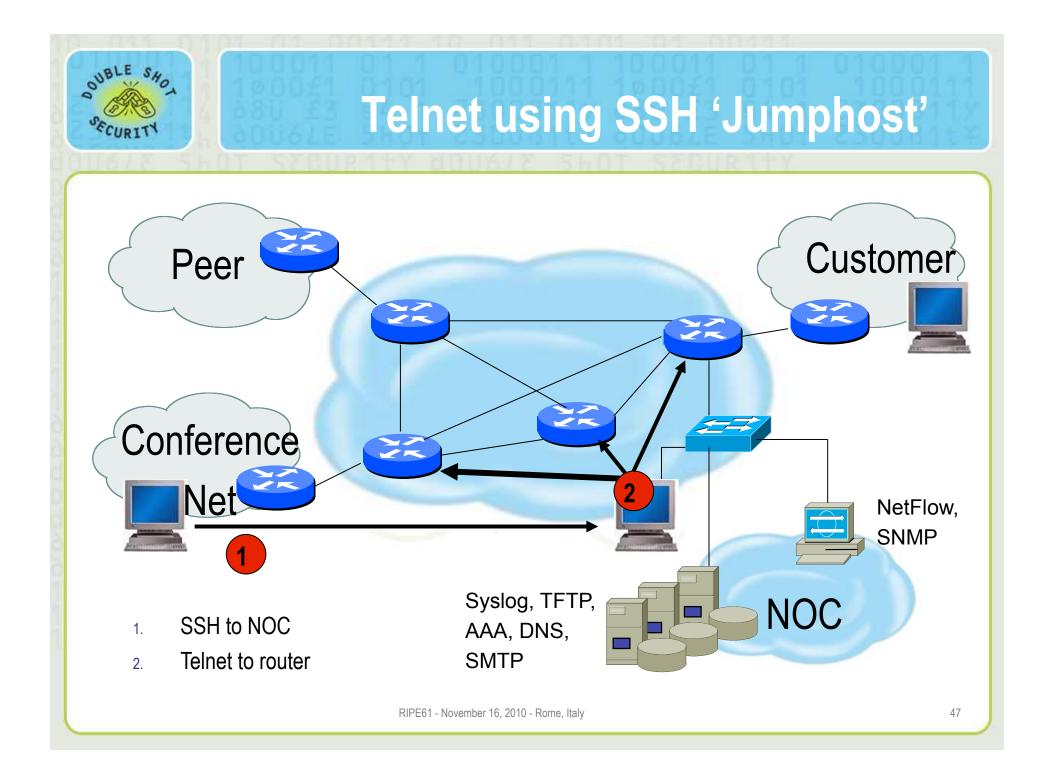
Management Plane Filters

- Authenticate Access
- Define Explicit Access To/From Management Stations
 - SNMP
 - Syslog
 - TFTP
 - NTP
 - AAA Protocols
 - DNS
 - SSH, Telnet, etc.

OUBLE SHOL

Telnet is Insecure

- Avoid using Telnet if possible
- Telnet sends username and password information across the wire in plain text format.
- Do not use telnet to gain access to any of your boxes
- Use jumphosts for legacy equipment





Secure Shell (SSH)

- Username/password information is encrypted
- Flexible authentication methods
 - One-time password
 - Kerberos
 - Public key
- Allows Secure Tunneling
 - TCP port forwarding
 - Forward remote ports to local ones
- Uses TCP port 22



SSH Support

- Two flavors of ssh, ssh1 and ssh2
- Use ssh2 if possible
- In general the client connecting to your ssh server will either "speak" ssh1 or ssh2
- OpenSSH for UNIX
 - www.openssh.org
 - Supports both ssh1 and ssh2
- Putty client for Windows
 - www.chiark.greenend.org.uk/~sgtatham/putty/



Added Controls For SSH Access

Configure IPv6 vty-input access-list

ipv6 access-list vty-filter
permit host <ipv6 address> host <ipv6 address>

Apply vty-input access-list to vty 0 4 line vty 0 4 ipv6 access-class vty-filter in



Secure SNMP Access

- SNMP is primary source of intelligence on a target network!
- Block SNMP from the outside access-list 101 deny udp any any eq snmp
- If the router has SNMP, protect it! *snmp-server community fO0bAr RO 8 access-list 8 permit 127.1.3.5*
- Explicitly direct SNMP traffic to an authorized management station.

snmp-server host fO0bAr 127.1.3.5



SNMP Best Practices

- SNMP over IPv6 transport is not widely available but until you have devices that speak IPv6 only it's not an issue
- For now, SNMP will use IPv4 transport
 - Do not enable read/write access unless really necessary
 - Choose community strings that are difficult to guess
 - Limit SNMP access to specific IP addresses
 - Limit SNMP output with views

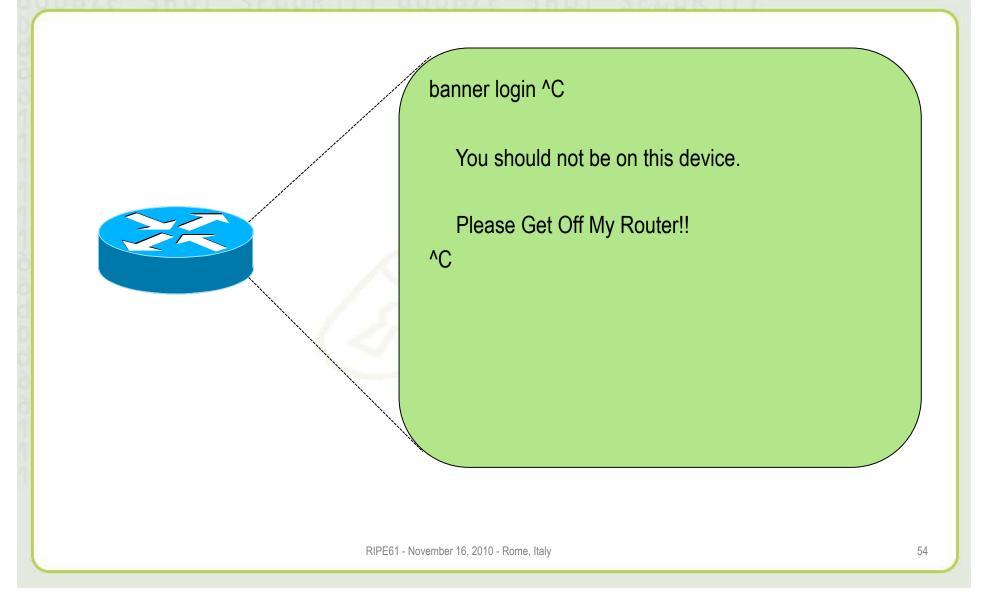


Secure Logging Infrastructure

- Log enough information to be useful but not overwhelming.
- Create backup plan for keeping track of logging information should the syslog server be unavailable
- Remove private information from logs
- How accurate are your timestamps?



Banner – What Is Wrong ?



More Appropriate Banner

!!!! WARNING !!!!

You have accessed a restricted device.

All access is being logged and any unauthorized access will be prosecuted to the full extent of the law.

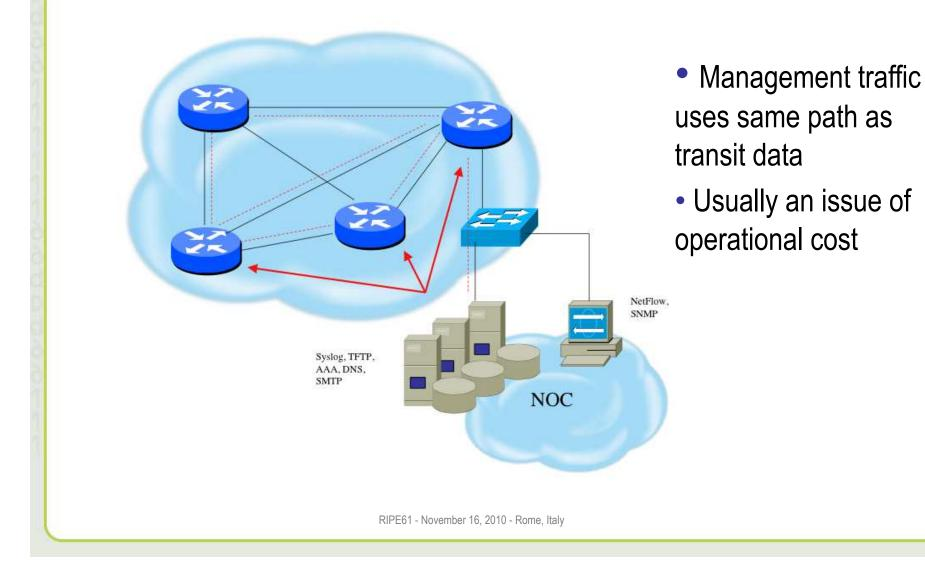


Turn Off Unused Services

- Global Services
 - no service finger (before 12.0)
 - no ip finger
 - no service pad
 - no service udp-small-servers
 - no service tcp-small-servers
 - no ip bootp server
 - no cdp run
- Interface Services
 - no ip redirects
 - no ip directed-broadcast
 - no ip proxy arp
 - no cdp enable



Device In-Band Management





Device OOB Management

 Terminal servers are used at each 20 NetFlow, SNMP **OOB** Network NOC Syslog, TFTP. AAA, DNS, SMTP

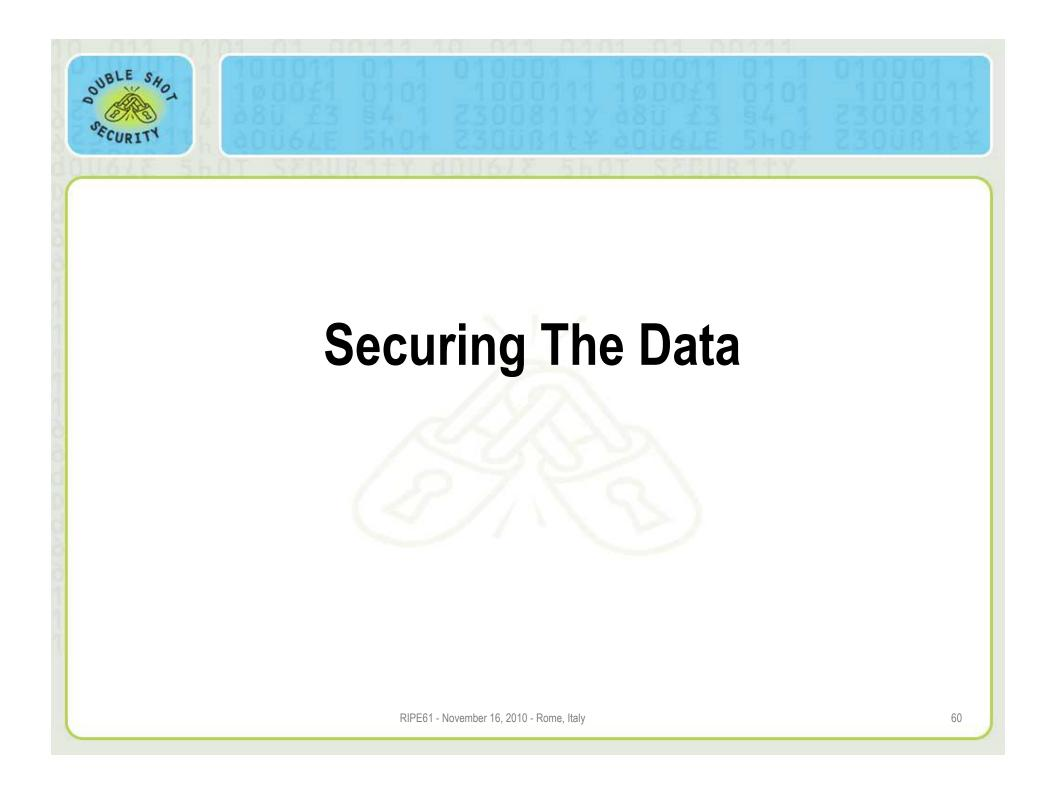
location for OOB management

• Dial-back encrypted modems are used as backup

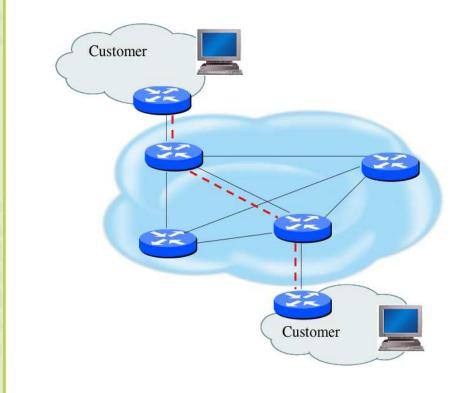


Device Management Same in v4 and v6

- SSH primarily used; Telnet only from jumphosts
- HTTP access explicitly disabled
- All access authenticated
 - Varying password mechanisms
 - AAA usually used
 - Different servers for in-band vs OOB
 - Different servers for device authentication vs other
 - Static username pw or one-time pw
 - Single local database entry for backup
- Each individual has specific authorization
- Strict access control via filtering
- Access is audited with triggered pager/email notifications
- SNMP is read-only
 - Restricted to specific hosts
 - View restricted if capability exists
 - Community strings updated every 30-90 days



Securing The Data Path



- Filtering and rate limiting are primary mitigation techniques
- Maintoine Series Series
- Null-route and black-hole any detected malicious traffic
- Netflow is primary method used for tracking traffic flows
- Unicast Reverse Path Forwarding is not consistently implemented
- Logging of Exceptions



Data Plane (Packet) Filters

- Most common problems
 - Poorly-constructed filters
 - Ordering matters in some devices
- Scaling and maintainability issues with filters are commonplace
- Make your filters as modular and simple as possible
- Take into consideration alternate routes
 - Backdoor paths due to network failures



Filtering Deployment Considerations

- How does the filter load into the router?
- Does it interrupt packet flow?
- How many filters can be supported in hardware?
- How many filters can be supported in software?
- How does filter depth impact performance?
- How do multiple concurrent features affect performance?
- Do I need a standalone firewall?



Filtering Recommendations

- Log filter port messages properly
- Allow only internal addresses to enter the router from the internal interface
- Block packets from outside (untrusted) that are obviously fake or commonly used for attacks
- Block packets that claim to have a source address of any internal (trusted) network.



RFC2827 (BCP38) – Ingress Filtering

If an ISP is aggregating routing announcements for multiple downstream networks, strict traffic filtering should be used to prohibit traffic which claims to have originated from outside of these aggregated announcements.

The ONLY valid source IP address for packets originating from a customer network is the one assigned by the ISP (whether statically or dynamically assigned).

An edge router could check every packet on ingress to ensure the user is not spoofing the source address on the packets which he is originating.



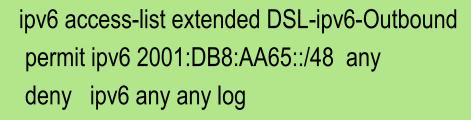
IPv6 Filtering Considerations

- IPv6 addressing architecture will simplify or complicate filters....carefully think about it.
- Routing filters are usually more optimal than packet filters but have less granularity
 - Routing filters affect the routes that are accepted and sent between routers and therefore forward or drop traffic based on reachability information
 - Packet filters are used to allow or deny data packets from being processed or forwarded by a device based on the IP header information.
- Best policy is to deploy filtering mechanisms that will drop any unwanted traffic as close to source as possible



Packet and/or Route Filtering in IPv6

- In theory, certain addresses should not be seen on the global Internet
- In practice, they are and filters aren't being deployed (even when capability available)



interface atm 0/0 ipv6 traffic-filter DSL-ipv6_Outbound out

RIPE61 - November 16, 2010 - Rome, Italy



General Firewall BCP (same for IPv6 and IPv4 networks)

- Explicitly deny all traffic and only allow what you need
 - This doesn't really work in practice, especially for ISPs
- The default policy should be that if the firewall doesn't know what to do with the packet, deny/drop it
- Don't rely only on your firewall for all protection of your network
- Implement multiple layers of network protection
- Make sure all of the network traffic passes through the firewall
- Log all firewall exceptions (if possible)



Ingress IPv6 Packet Filters To Consider

- Accept all ICMPv6 packets for Neighbor Discovery and Path MTU Discovery that is a function necessary for the communication with IPv6
 - Allow link-local (fe80::/10) as source and destination
 - Allow multicast (ff02::/16) as destination
- Reject the packets which contain relevant special-use prefix in the source address field
 - ::1/128 : loop back address
 - ::/128
 - ::/96

- : IETF reserved address; IPv4-compatible IPv6 address
- : IPv4-mapped IPv6 address

- ::/8
- fc00::/7

- ::ffff:0:0/96

- ff00::/8
- 2001:db8::/3

- : reserved
- : unique-local address

: unspecified address

- : multicast address
- : documentation addresses



Ingress IPv6 Packet Filters To Consider (2)

- Reject the packets which contain relevant special-use prefix in the *destination* address field
 - ::1/128
 - ::/128
 - ::/96
 - ::ffff:0:0/96
 - ::/8
 - fc00::/7
 - 2001:db8::/32

: IETF reserved address;IPv4-compatible IPv6 address

: unspecified address

: loop back address

- : IPv4-mapped IPv6 address
- : reserved
- : unique-local [fc00::/16] and site-local [fc00::/10] address
- : documentation address
- Reject the packets which have your own prefix in the source address field
- Reject packets that use the routing header.
- Care must be taken not to reject ICMPv6 packets whose source address used with Duplicate Address Detection is the unspecified address (::/128). If all of ICMPv6 is accepted, then there is no problem although ordering of the filters needs to be carefully thought through.



Egress IPv6 Packet Filters To Consider

: IETF reserved address; IPv4-compatible IPv6 address

- Permit sending all ICMPv6 packets for Neighbor Discovery and Path MTU Discovery that is a function necessary for the communication with IPv6
- Deny sending the packets which contain special-use prefix in the source address field
 - ::1/128

: loop back address

: unspecified address

: IPv4-mapped IPv6 address

- ::/128
- ::/96
- ::ffff:0:0/96
- ::/8
- fc00::/7
 - ff00::/8

: unique-local address

- 2001:db8::/32

- : multicast address
- : documentation address
- Deny sending packets that use the routing header [unless using mobility features]

: reserved

- Deny sending packets with destination address in the 6to4 reserved address range (2202::/16) if not supporting 6to4 services (i.e. relays) and not providing transit services
- Deny sending packets with destination address in the Teredo address range (2001::/32) if not running a Teredo relay or offering a Teredo transit service
- Multicast address should only be in source address field.



RFC4980 – ICMPv6 Filtering

- In general, Internet Service Providers should not filter ICMPv6 messages transiting their sites so that all the necessary communication elements are available to their customers to decide and filter according to their policy.
- For firewall/bridges, the physical links on either side of the firewall/bridge are treated as a single logical link for the purposes of IP. Hence, the link local messages used for discovery functions on the link must be allowed to transit the transparent bridge.



Allow Following ICMPv6 Through Firewall

- ICMPv6 type 1 code 0: no route to destination
- ICMPv6 type 2: packet too big (required for PMTUD)
- ICMPv6 type 3: time exceeded
- ICMPv6 type 4: parameter problem (informational when IPv6 node has problem identifying a field in the IPv6 header or in an extension header)
- ICMPv6 type 128: echo request
- ICMPv6 type 129: echo reply



Allow Following ICMPv6 To/From A Firewall

- ICMPv6 type 2: packet too big firewall device is not allowed to fragment IPv6 packets going through it and must be able to generate this message for correct PMTUD behavior
- ICMPv6 type 4: parameter problem
- ICMPv6 type 130-132: multicast listener messages in IPv6 a routing device must accept these messages to participate in multicast routing
- ICMPv6 type 133-134: router solicitation and advertisement needed for IPv6 autoconfiguration
- ICMPv6 type 135-136: neighbor solicitation and advertisement used for duplicate address detection and layer2-to-IPv6 address resolution



Need Better IPv6 Extension Header Filtering

- Carry the additional options and padding features that are part of the base IPv4 header
- Extension headers are optional and placed after the base header
- There can be zero, one, or more Extension Headers between the IPv6 header and the upper-layer protocol header
- Ordering is important



- Hop-by-Hop Options (0)
- Routing Header (43)
- Fragment Header (44)
- ESP Header
- Authentication Header (51)
- Destination Options

Other Extension Header Values:

- TCP upper-layer (6)
- UDP upper-layer (17)
 - ICMPv6
 - No Next Header Present (59)

(50)

(60)

(58)



Routing Header: RFC 2460 Text

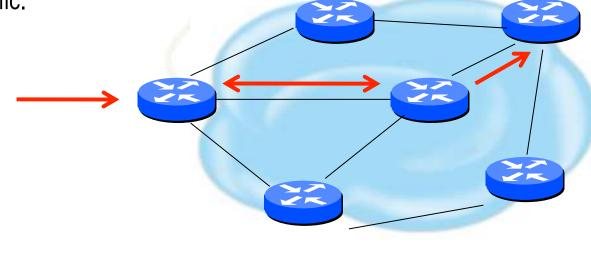
- The routing header is used by an IPv6 source to list one or more intermediate *nodes* to be "visited" on the way to packet's destination.
- Each extension header should occur at most once, except for the destination options header which should occur at most twice.
- IPv6 nodes must accept and attempt to process extension headers *in any order* and *occurring any number of times* in the same packet.



Routing Header Issue

A single RH of Type 0 may contain multiple intermediate node addresses, and the same address may be included more than once in the same RH0.

If the routing header contains a repetition of a pair of addresses of the form A B A B A B ... If this A B pair were repeated 3 times then a single packet directed at A would traverse the path A B 3 times, and B A twice. If such packets were generated at a total rate of 1 Mbps then the path between A and B would experience a total of 5Mbps of traffic.



RIPE61 - November 16, 2010 - Rome, Italy



Routing Header Processing

- Disabling processing still allows all other hosts to be used for attack
- Dropping is required for ISP's
- RFC 5095 Deprecation of RH0
- Until rfc5095 implemented:
 - Use ingress filtering for RH0 traffic
 - RH Type 2 is required for mobility so have to ensure that only RH0 traffic is blocked



Cisco and RH0 Filtering

To disable processing of all types routing headers on 12.2(15)T and up one can use:

no ipv6 source-route

Note that this will still forward these packets on to other hosts which can be vulnerable. This statement also affects perfectly valid Routing Headers of Type 2 which are used by Mobile IPv6.

 If possible upgrade to 12.4(2)T or higher and block only the Type 0 Routing Header (note interface specific config):

> Router(config)#ipv6 access-list deny-sourcerouted Router(config-ipv6-acl)#deny ipv6 any any routing-type 0 Router(config-ipv6-acl)#permit ipv6 any any Router(config)#interface Ethernet0 Router(config-if)#ipv6 source-route Router(config-if)#ipv6 traffic-filter deny-sourcerouted in



Cisco IPv6 NetFlow

- Netflow IPv6 support from 12.4 IOS releases
- Uses Netflow v9
- Activate per interface
 ipv6 flow ingress
 ipv6 flow egress
- Show status


show ipv6 flow cache



IPv6 Filtering References

- RFC 4890 'Recommendations for Filtering ICMPv6 Messages in Firewalls'
- RFC 5156 'Special-Use IPv6 Addresses'
- http://www.space.net/~gert/RIPE/ipv6-filters.html
- http://www.cymru.com/Bogons/v6top.html
- NSA Router Security Configuration Guide Supplement Security for IPv6 Routers

Many filtering recommendations are not uniform and that while similarities exist, a definitive list of what to deny and what to permit does not exist. Any environment will need to determine what is most suitable for them by using these references as guidelines.

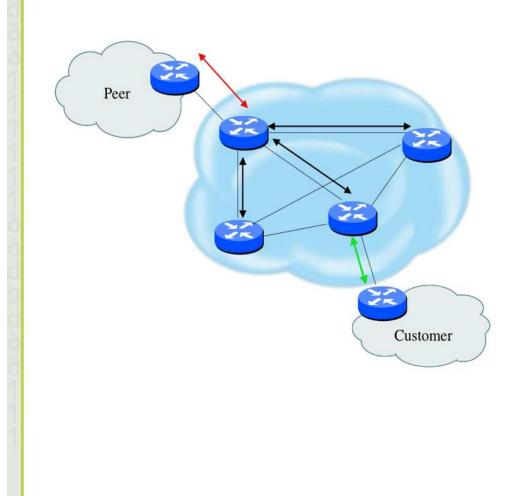




Router Security Considerations

- Segment areas for route redistribution and ensure limited access to routers in critical backbone areas
- Design networks so outages don't affect entire network but only portions of it
- Control router access....watch against internal attacks on these systems. Use different passwords for router enable and monitoring system root access.
- Scanning craze for all kinds of ports this will be never ending battle

Routing Control Plane



- MD-5 authentication
 - Some deploy at customer's request
- Route filters limit what routes are believed from a valid peer
- Packet filters limit which systems can appear as a valid peer
- Limiting propagation of invalid routing information
 - Prefix filters
 - AS-PATH filters (trend is leaning towards this)
 - Route dampening (latest consensus is that it causes more harm than good)
- Not yet possible to validate whether legitimate peer has authority to send routing update



Why Use Route Authentication

- Route Authentication equates to data origin authentication and data integrity
- In BGP, requires TCP resets to be authenticated so malicious person can't randomly send TCP resets
- In cases where routing information traverses shared networks, someone might be able to alter a packet or send a duplicate packet
- Routing protocols were not initially created with security in mind.....this needs to change....



Hash Functions

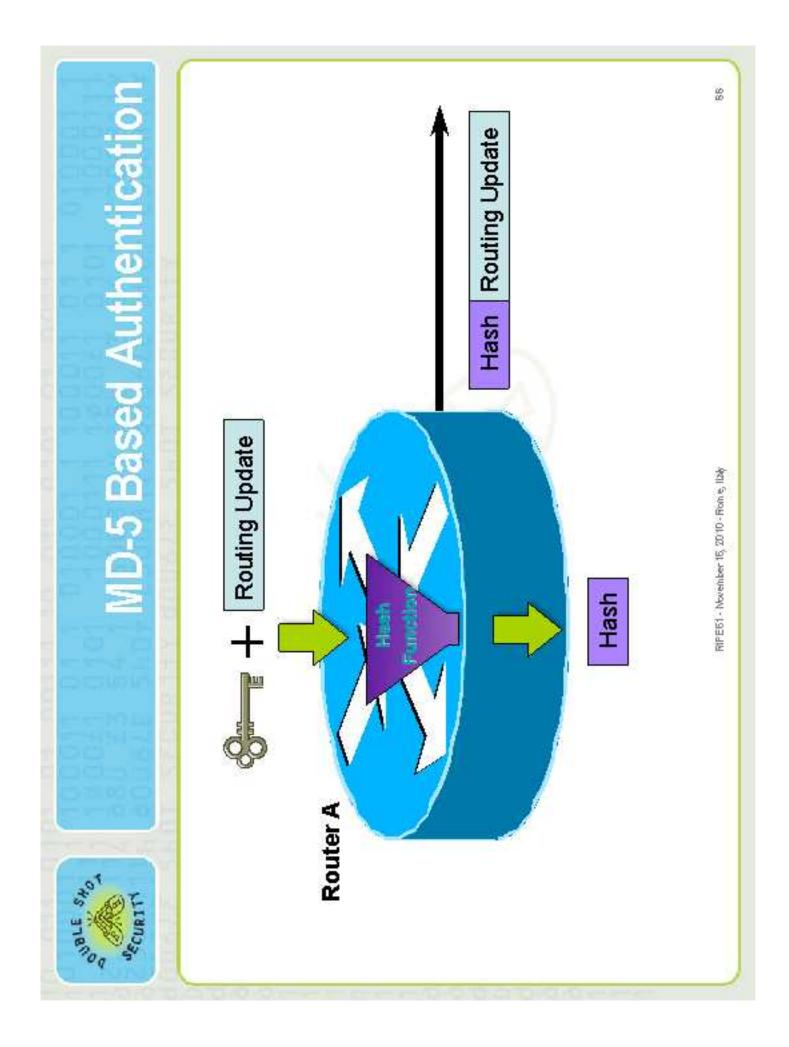
A *hash function* takes an input message of arbitrary length and outputs fixed-length code. The fixed-length output is called the *hash*, or the *message digest*, of the original input message.

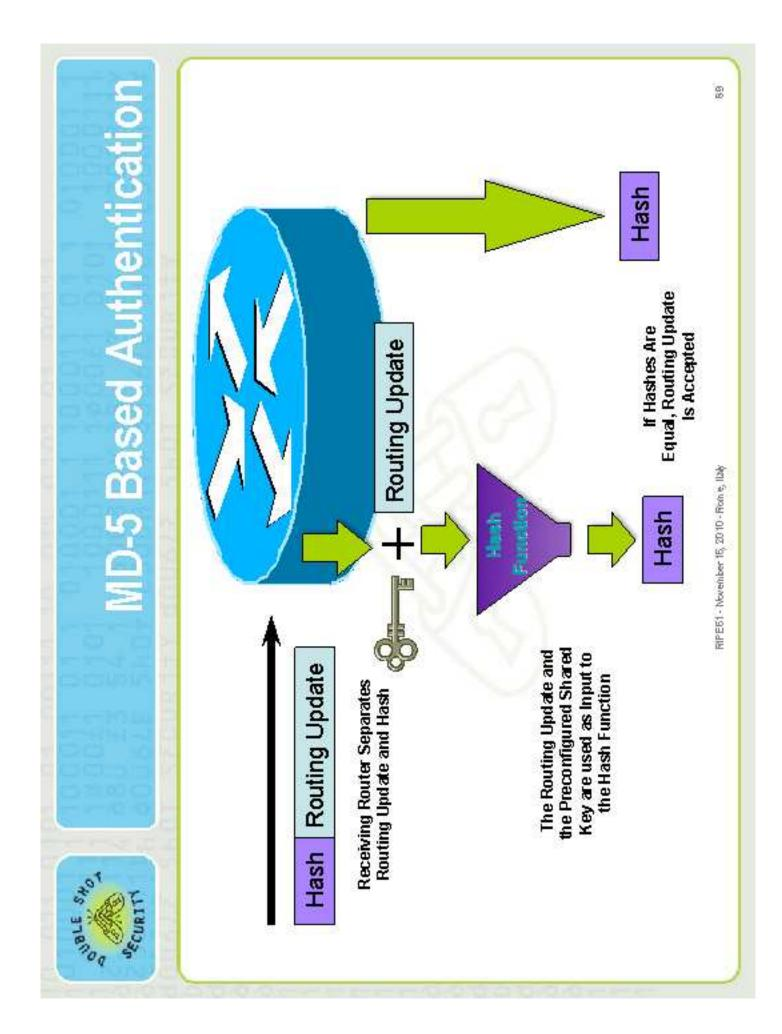
Common Algorithms: MD-5 (128), SHA-1 (160)



Basics of Hash Algorithms

- Reduces a variable-length input to a fixed-length output
 - Output is called a hash or message digest or fingerprint
 - Output length is 128 bits for MD5 and 160 bits for SHA-1
- Requirements
 - Can't deduce input from output
 - Can't generate a given output
 - Can't find two inputs which produce the same output
- Used to
 - Create data checksum to detect data modification
 - Create fixed-length encryption keys from passwords







Control Plane (Routing) Filters

- Filter traffic destined TO your core routers
- Develop list of required protocols that are sourced from outside your AS and access core routers
 - Example: eBGP peering, GRE, IPSec, etc.
 - Use classification filters as required
- Identify core address block(s)
 - This is the protected address space
 - Summarization is critical for simpler and shorter filter lists



BGP Prefix Filtering (same for IPv6 and IPv4 networks)

- All BGP Prefixes coming into your network and leaving your network need to be filtered to enforce a policy.
- The problem is most ISPs are not:
 - Filtering Comprehensively
 - Filtering their customer's prefixes
 - Filtering prefixes going out of their network.



BGP IPv6 Prefix Filters To Consider

- Special-use prefixes
 - ::/0 exact
 - ::1/128
 - ::/128
 - ::/96
 - ::ffff:0:0/96
 - ::/8 or longer
 - fe80::/10 or longer
 - fc00::/7 or longer
 - ff00::/8 or longer : multicast range (RFC3513)
 - fe00::/9 or longer
 - 2001:db8::/32or longer

- : default route
- : loop back address
- : unspecified address
- : IPv4-compatible IPv6 address
- : IPv4-mapped IPv6 address
- : reserved
- : link-local address
- : unique-local address
- : multicast range (RFC3513)
 - : documentation address

- Your own prefix
- The 6bone prefix (3ffe::/16)
- The 6to4 reserved address range (2002::/16) if not supporting 6to4 services (i.e. relays) and not
 providing transit services
- The Teredo address range (2001::/32) if not running a Teredo relay or offering a Teredo transit service

Simple IPv6 Bogon Prefix Filter Example

ipv6 prefix-list ipv6-special-use-pfx deny 0::/0 le 128 ipv6 prefix-list ipv6-special-use-pfx deny 0::/128 le 128 ipv6 prefix-list ipv6-special-use-pfx deny 0::/128 ipv6 prefix-list ipv6-special-use-pfx deny 0::/96 ipv6 prefix-list ipv6-special-use-pfx deny 0::/8 le 128 ipv6 prefix-list ipv6-special-use-pfx deny fe80::/10 le 128 ipv6 prefix-list ipv6-special-use-pfx deny fc00::/7 le 128 ipv6 prefix-list ipv6-special-use-pfx deny fc00::/9 le 128 ipv6 prefix-list ipv6-special-use-pfx deny fe00::/9 le 128 ipv6 prefix-list ipv6-special-use-pfx deny fc00::/8 le 128 ipv6 prefix-list ipv6-special-use-pfx deny fc00::/8 le 128 ipv6 prefix-list ipv6-special-use-pfx deny ff00::/8 le 128 ipv6 prefix-list ipv6-special-use-pfx deny ff00::/8 le 128



BGP Prefix Filters (RIR Allocations)

- APNIC
 - ftp://ftp.apnic.net/stats/apnic/delegated-apnic-latest
- RIPE NCC
 - ftp://ftp.ripe.net/pub/stats/ripencc/delegated-ripencc-latest
- ARIN
 - ftp://ftp.arin.net/pub/stats/arin/delegated-arin-latest
- LACNIC
 - ftp://ftp.lacnic.net/pub/stats/lacnic/delegated-lacnic-latest
- AfriNIC
 - ftp://ftp.afrinic.net/pub/stats/afrinic/delegated-afrinic-latest



IPv6 RIR Allocation Prefix Filter Example (Needs Constant Updating)

ipv6 prefix-list ipv6-RIR-allocations-pfx permit 2001:0500::/30 ge 48 le 48 ipv6 prefix-list ipv6-RIR-allocations-pfx permit 2001:0678::/29 ge 48 le 48 ipv6 prefix-list ipv6-RIR-allocations-pfx permit 2001::/16 ge 35 le 35 ipv6 prefix-list ipv6-RIR-allocations-pfx permit 2001::/16 ge 19 le 32 ipv6 prefix-list ipv6-RIR-allocations-pfx permit 2003::/18 ge 19 le 32 ipv6 prefix-list ipv6-RIR-allocations-pfx permit 2000::/12 ge 13 le 32 ipv6 prefix-list ipv6-RIR-allocations-pfx permit 2600::/12 ge 13 le 32 ipv6 prefix-list ipv6-RIR-allocations-pfx permit 2610::/23 ge 24 le 32 ipv6 prefix-list ipv6-RIR-allocations-pfx permit 2620::/23 ge 40 le 48 ipv6 prefix-list ipv6-RIR-allocations-pfx permit 2800::/12 ge 13 le 32 ipv6 prefix-list ipv6-RIR-allocations-pfx permit 2800::/12 ge 13 le 32 ipv6 prefix-list ipv6-RIR-allocations-pfx permit 2800::/12 ge 13 le 32 ipv6 prefix-list ipv6-RIR-allocations-pfx permit 2800::/12 ge 13 le 32 ipv6 prefix-list ipv6-RIR-allocations-pfx permit 2001::/12 ge 13 le 32 ipv6 prefix-list ipv6-RIR-allocations-pfx permit 2001::/12 ge 13 le 32 ipv6 prefix-list ipv6-RIR-allocations-pfx permit 2001::/12 ge 13 le 32 ipv6 prefix-list ipv6-RIR-allocations-pfx permit 2001::/12 ge 13 le 32 ipv6 prefix-list ipv6-RIR-allocations-pfx permit 2001::/12 ge 13 le 32 ipv6 prefix-list ipv6-RIR-allocations-pfx permit 2001::/12 ge 13 le 32



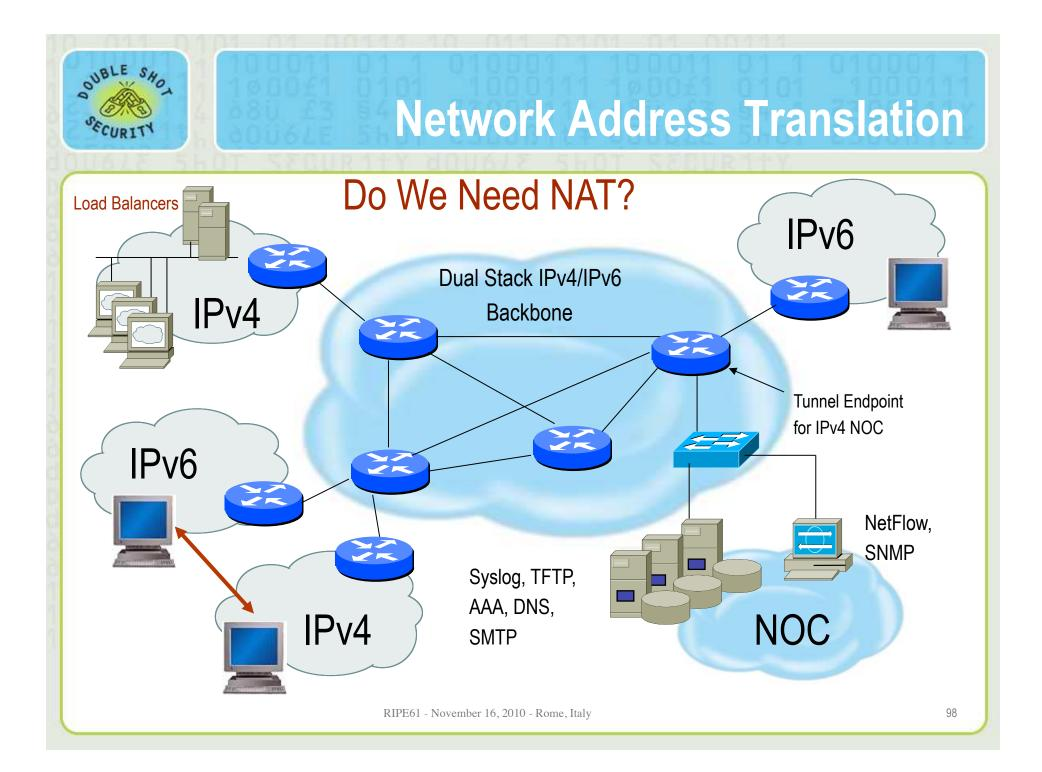
Prefix Filter Bogons and RIR Blocks

- Templates available from the Bogon Project:
 - http://www.cymru.com/Bogons/index.html
- Cisco Template
 - ftp://ftp-eng.cisco.com/cons/isp/security/Ingress-Prefix-Filter-Templates/
- Juniper Template
 - http://www.qorbit.net/documents.html



IPv6 Tunneling Considerations

- Manually configured tunnels are not scalable
- Automated tunnels require more diligence to provide effective security services
- Look at IETF Softwire Working Group
 - http://www.ietf.org/html.charters/softwire-charter.html
 - RFC 5619 (softwire-security-requirements)
- Deployments of 6to4, ISATAP and Teredo all require layered security models
 - Perform ingress firewall sanity checks
 - Log and audit tunneled traffic
 - Provide authentication where possible
 - Use IPsec where appropriate





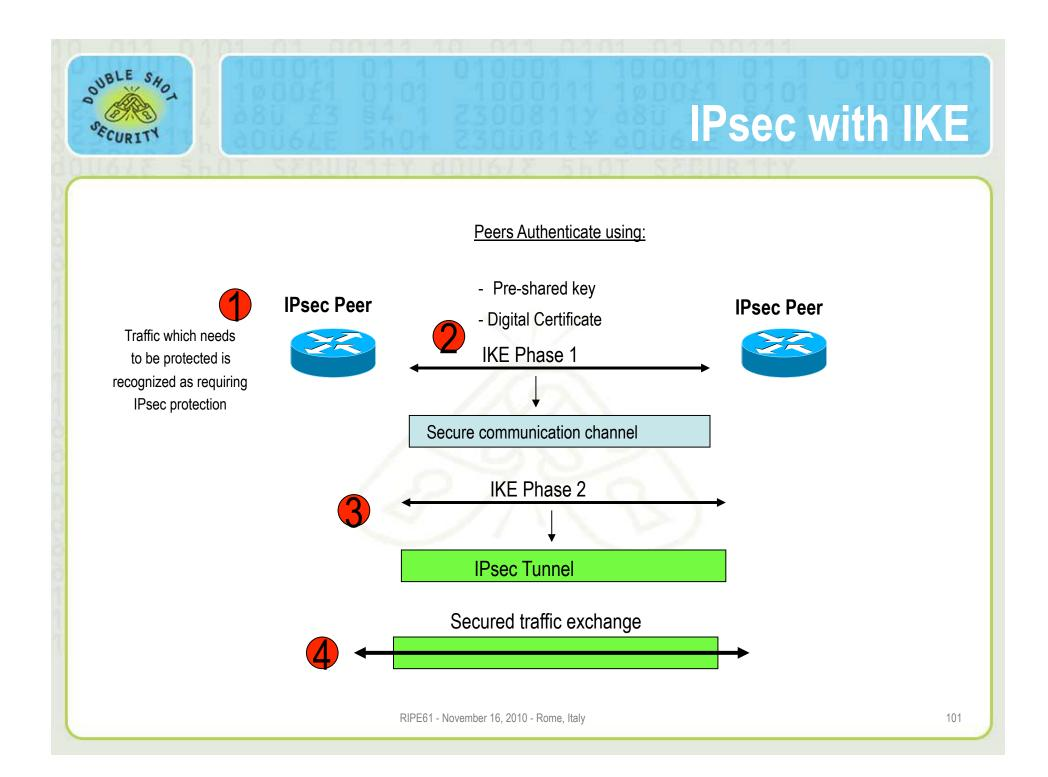
IPsec in IPv6 Environments

- Bootstrapping credentials
 - Ship all devices with some embedded certificates and trusted roots
- Where useful
 - BGP/OSPFv3/ISIS Authentication
 - Syslogv6 / Radius (server-to-router)
 - TFTP / SNMP / Netflow
- Interoperable defaults
 - Have until widespread deployment of IPv6
 - Window of opportunity closing



IPsec Components

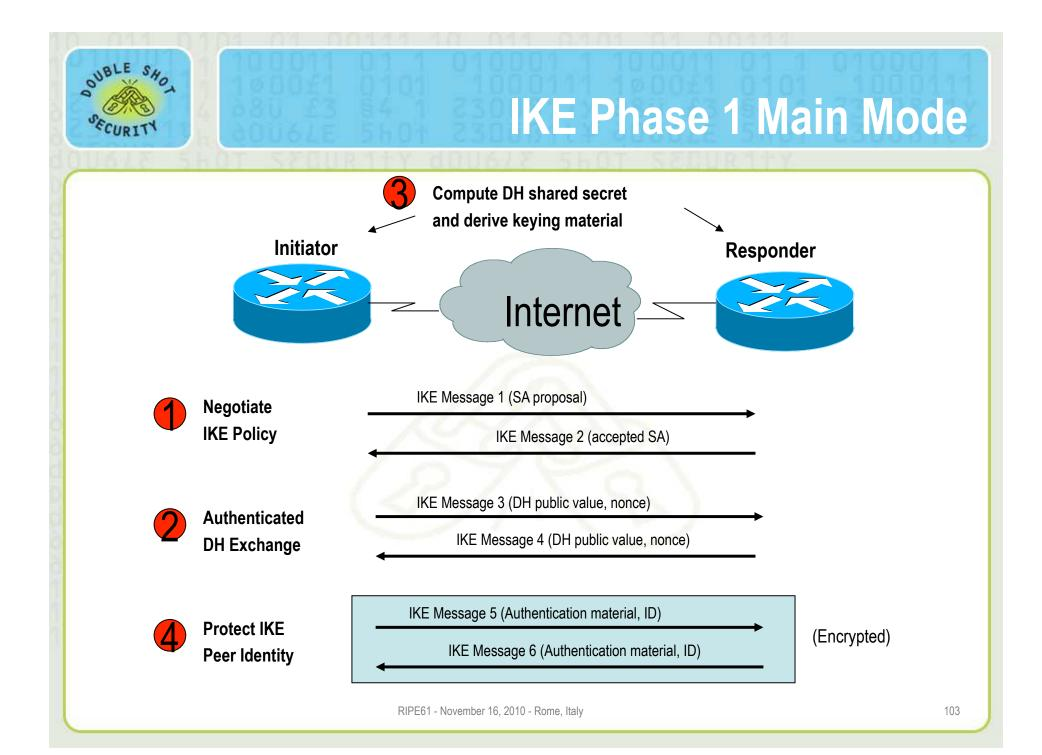
- AH (Authentication Header)
 - Authentication is applied to the entire packet, with the mutable fields in the IP header zeroed out
 - If both ESP and AH are applied to a packet, AH follows ESP
 - Standard requires HMAC-MD5-96 and HMAC-SHA1-96....older implementations also support keyed MD5
- ESP (Encapsulating Security Payload)
 - Must encrypt and/or authenticate in each packet
 - Encryption occurs before authentication
 - Authentication is applied to data in the IPsec header as well as the data contained as payload
 - Standard requires DES 56-bit CBC and Triple DES. Can also use RC5, IDEA, Blowfish, CAST, RC4, NULL
- IKE (Internet Key Exchange)
 - Automated SA (Security Association) creation and key management



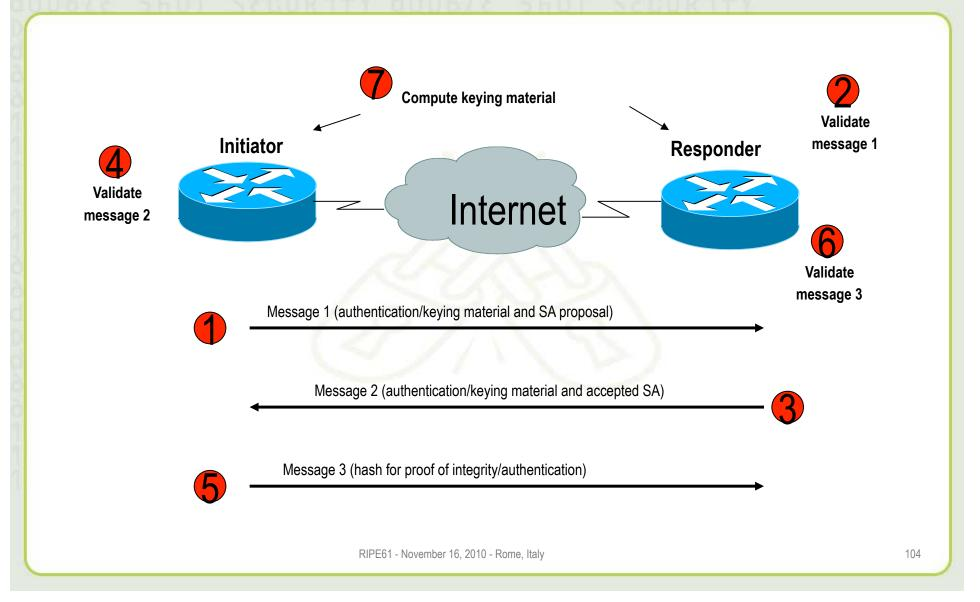


IPsec IKE Phase 1 Uses DH Exchange

- First public key algorithm (1976)
- Diffie Hellman is a key establishment algorithm
 - Two parties in a DF exchange can generate a shared secret
 - There can even be N-party DF changes where N peers can all establish the same secret key
- Diffie Hellman can be done over an insecure channel
- IKE authenticates a Diffie-Hellman exchange
 - Pre-shared secret
 - Nonce (RSA signature)
 - Digital signature



IKE Phase 2 Quick Mode



Relevant Standard(s)

IETF specific

- rfc2409: IKEv1
- rfc4301: IPsec Architecture (updated)
- rfc4303: IPsec ESP (updated)
- rfc4306: IKEv2
- rfc4718: IKEv2 Clarifications
- rfc4945: IPsec PKI Profile
- IPv6 and IPsec
 - rfc4294: IPv6 Node Requirements
 - Rfc4552: Authentication/Confidentiality for OSPFv3
 - rfc4877: Mobile IPv6 Using IPsec (updated)
 - rfc4891: Using IPsec to secure IPv6-in-IPv4 Tunnels



Considerations For Using IPsec

- Security Services
 - Data origin authentication
 - Data integrity
 - Replay protection
 - Confidentiality
- Size of network
- How trusted are end hosts can apriori communication policies be created?
- Vendor support
- What other mechanisms can accomplish similar attack risk mitigation



Non-Vendor Specific Deployment Issues

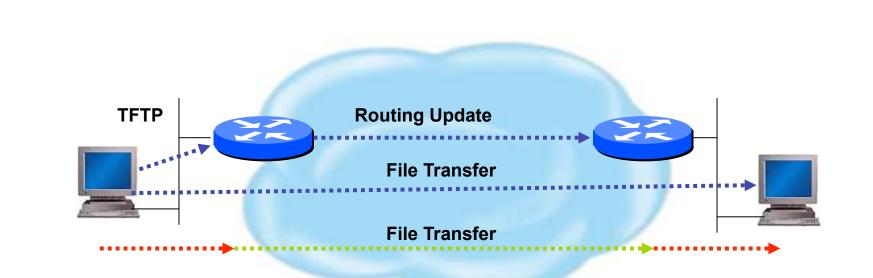
- Historical Perception
 - Configuration nightmare
 - Not interoperable
- Performance Perception
 - Need empirical data
 - Where is the real performance hit?
- Standards Need Cohesion
- IPv6 Certification Entities Need Cohesion



Vendor Specific Deployment Issues

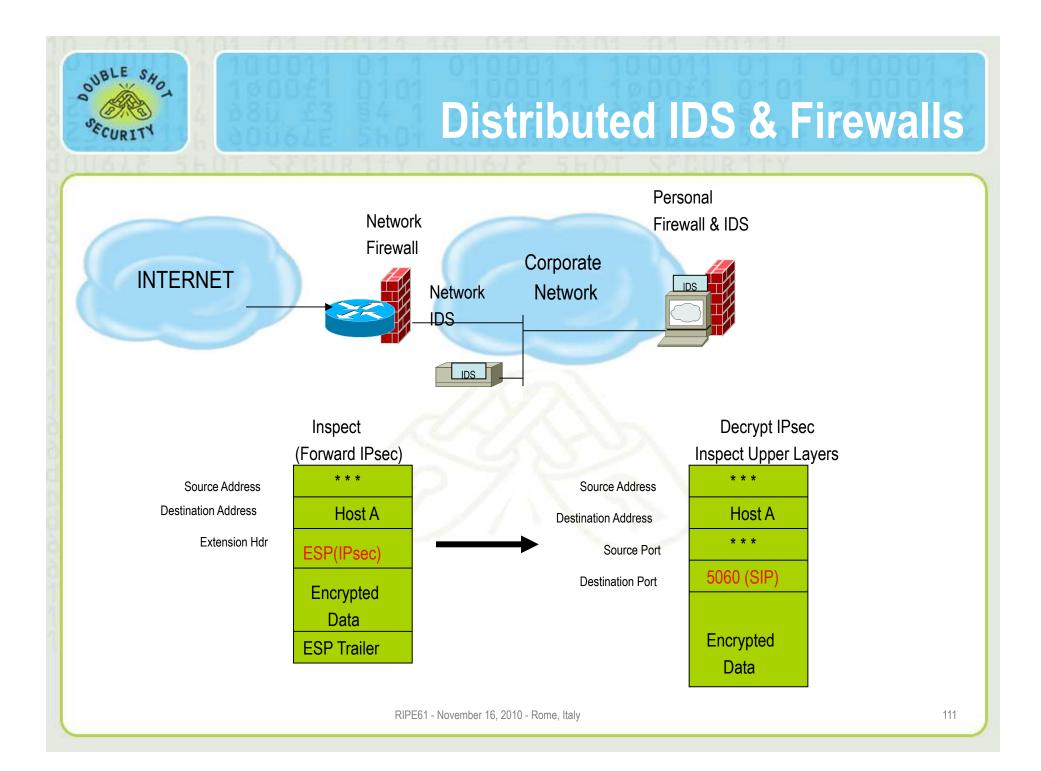
- Lack of interoperable defaults
 - A default does NOT mandate a specific security policy
 - Defaults can be modified by end users
- Configuration complexity
 - Too many knobs
 - Vendor-specific terminology
- Good News: IPv6 support in most current implementations

Transport vs Tunnel Mode



Transport Mode:End systems are the initiator and recipient of protected trafficTunnel Mode:Gateways act on behalf of hosts to protect traffic

SBLE SHOT	otecting Aga	inst S	cannin	g Attacks
Attacker Initiate scan	Solobal Internet	Victim Up Provi	ider	2001:DB8:6665:AF75::3 RNOC- Srvc
ProtocolPorttcp21tcp22tcp23tcp25		PE	Router CE Router	RNOC- Mgmt
tcp 135 tcp 139 tcp 1433 tcp 2967 udp 1026	NOC-A 2001:DB8:6665:0100::DE			2001:DB8:6665:AF75:::
udp 1027 udp 1434	2001.000.0003.010002	27	<u></u>	
	IPsec Security Policy	<u>Database</u>		
From	То	Protocol	Dst Port	Policy
2001:DB8:6665:0100::DE	2001:DB8:6665:01C8::3B	TCP / UDP	53 (DNS)	ESP: SHA1, AES-256
2001:DB8:6665:0100::DE	2001:DB8:6665:AF75::3B	TCP	25 (SNMP)	ESP: SHA1, AES-256
2001:DB8:6665:0100::DE	2001:DB8:6665:AF75::3D	UDP	1812/1813 (RADIUS)	ESP: SHA1, AES-128
2001:DB8:6665:0100::DE	2001:DB8:6665:AF75::3D	UDP	514 (Syslog)	ESP: SHA1, 3DES





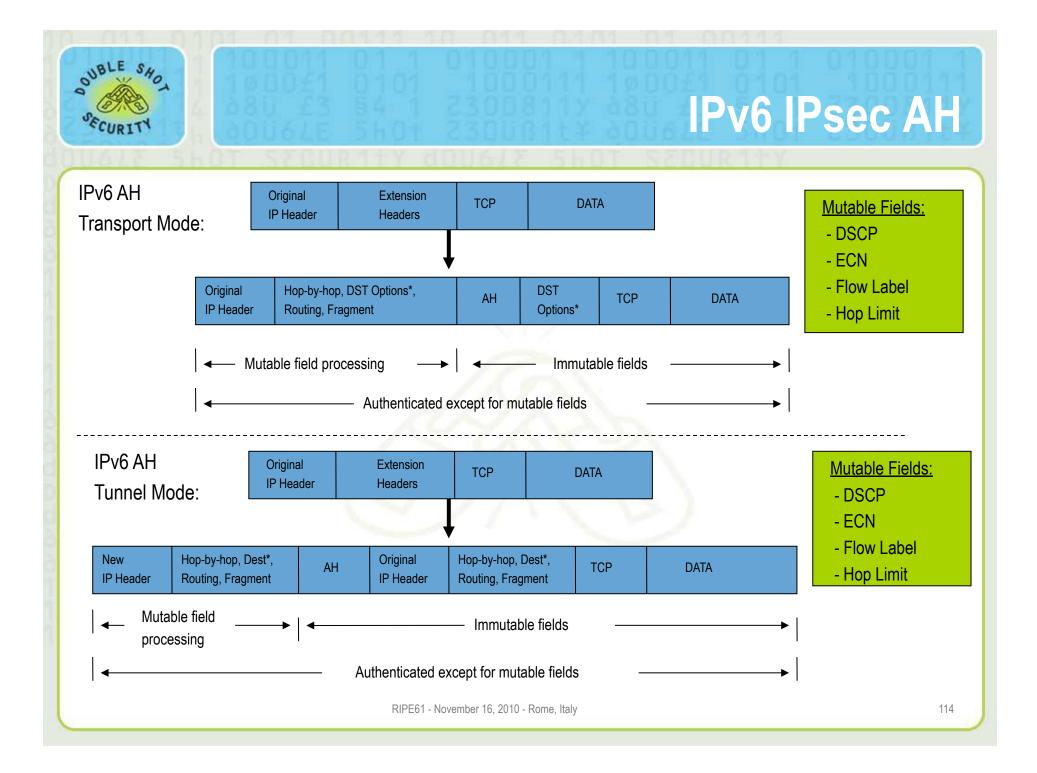
IPv6 IPsec Concerns

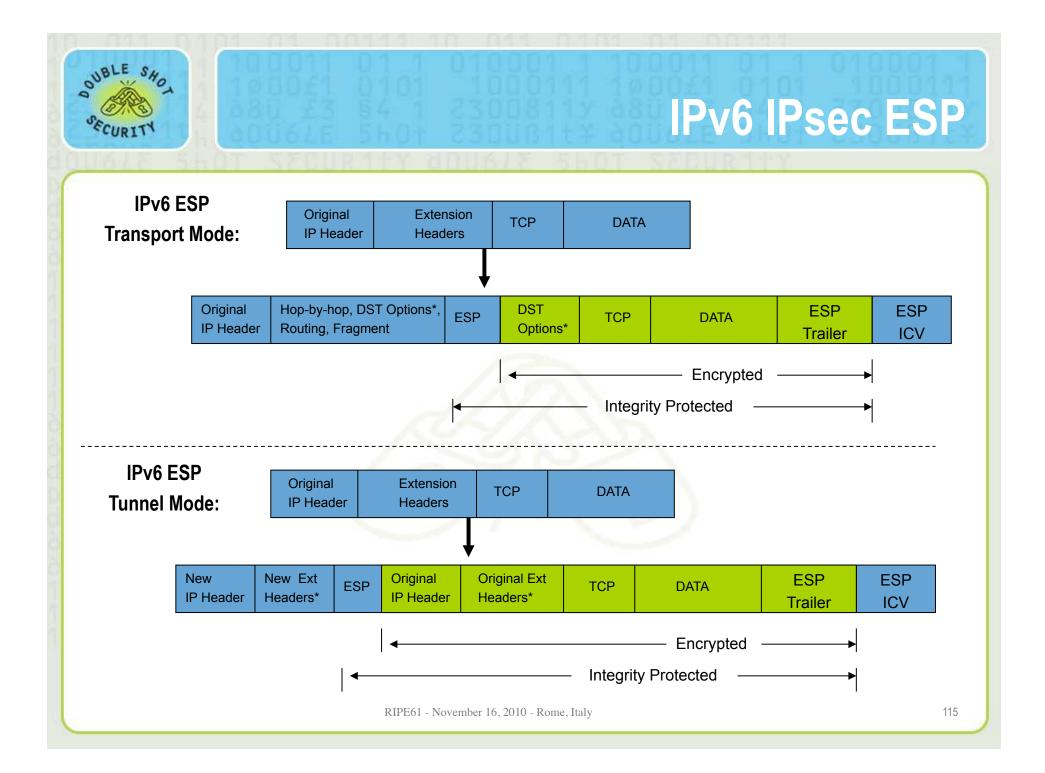
- Are enough people aware that IKEv2 is not backwards compatible with IKEv1?
 - IKEv1 is used in most IPv6 IPsec implementations
 - Will IKEv2 implementations first try IKEv2 and then revert to IKEv1?
- Is IPsec implemented for IPv6?
 - Some implementations ship IPv6 capable devices without IPsec capability....this needs to change
- OSPFv3
 - All vendors 'IF' they implement IPsec used AH
 - Latest standard to describe how to use IPsec says MUST use ESP w/Null encryption and MAY use AH



IPv6 IPsec Concerns (cont)

- What is transport mode interoperability status?
 - Will end user authentication be interoperable?
- PKI Issues
 - Which certificates do you trust?
 - How does IKEv1 and/or IKEv2 handle proposals with certificates?
 - Should common trusted roots be shipped by default?
 - Who is following and implementing pki4ipsec-ikecert-profile (rfc4945)
- Have mobility scenarios been tested?
 - Mobility standards rely heavily on IKEv2
- ESP how determine if ESP-Null vs Encrypted







ESP Header Format

	0 1 2 3 4 5 6 7 8 9 10 11 12 13 14 15 16 17 18 19 20 21 22 23 24 25 26 27 28 29 30 31					
	Security Parameter Index (SPI)					
	Sequence Number					
	Initialization Vector (IV)					
ENCRYPTED	Payload Data (Variable)					
ICR	Padding (0-255 bytes)					
ЦР	Padding Length Next Header					
	Authentication Data (ICV)					
-						

SPI:	Arbitrary 32-bit number that specifies SA to the receiving device
Seq #:	Start at 1 and must never repeat; receiver may choose to ignore
IV:	Used to initialize CBC mode of an encryption algorithm
Payload Data:	Encrypted IP header, TCP or UDP header and data
Padding:	Used for encryption algorithms which operate in CBC mode
Padding Length:	Number of bytes added to the data stream (may be 0)
Next Header:	The type of protocol from the original header which appears in the encrypted part of the packet
Auth Data:	ICV is a digital signature over the packet and it varies in length
	depending on the algorithm used (SHA-1, MD5)

RIPE61 - November 16, 2010 - Rome, Italy



Default Issues

Vendor A

IKE Phase 1 SHA1 RSA-SIG Group 1 Lifetime 86400 Sec Main Mode

IKE Phase 2 PFS Group 1

Vendor B

IKE Phase 1 MD5 Pre-Share Key Group 5 Lifetime 86400 Sec Main Mode

IKE Phase 2 PFS Group 5

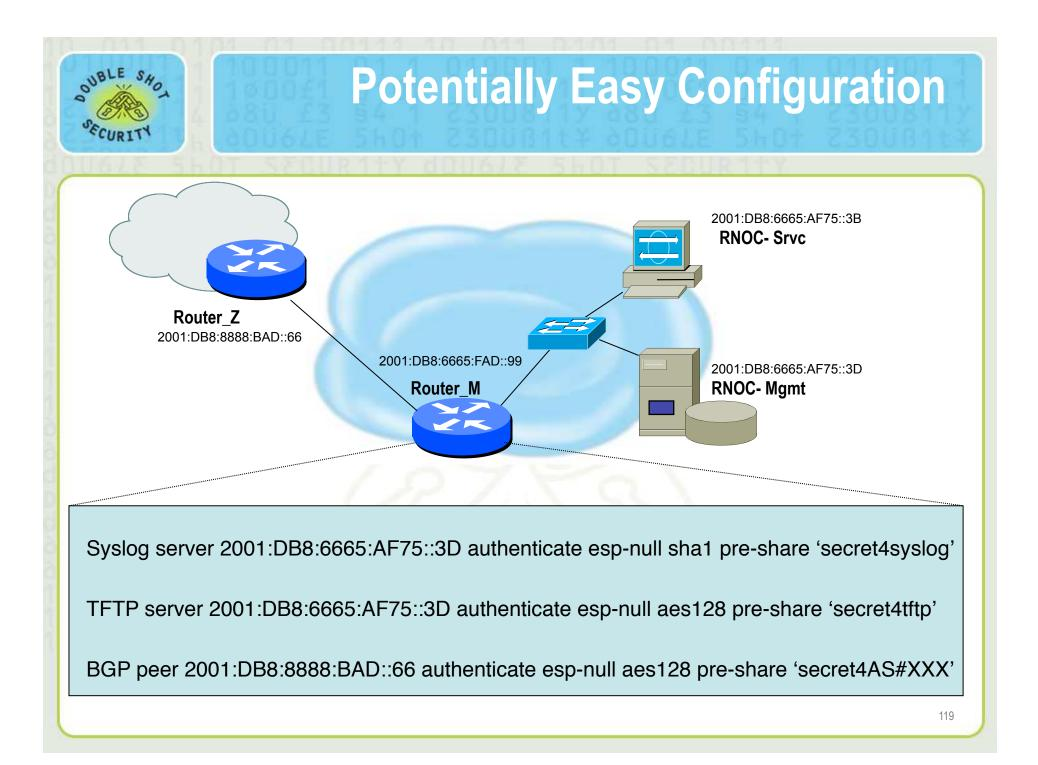
Vendor C

IKE Phase 1 SHA1 Pre-Share Key Group 2 Lifetime 86400 Sec Aggressive Mode

IKE Phase 2 PFS Group 2

SURITY TErminology Issues				
IKE Phase 1	DH Key Length	IKE Phase 2		
IKE Phase 1 SA	DH Group	IKE Phase 2 SA		
IKE SA	Modp #	IPsec SA		
ISAKMP SA	Group #	Quick Mode		
Main Mode				

Configuration complexity increased with vendor specific configuration terms





Interoperable Defaults For SAs

- Security Association groups elements of a conversation together
 - ESP encryption algorithm and key(s)
 - Cryptographic synchronization
 - SA lifetime
 - SA source address
 - Mode (transport or tunnel)

How Do We Communicate Securely ?



Do we want integrity protection of data ? Do we want to keep data confidential ? Which algorithms do we use ? What are the key lengths ? When do we want to create new keys ? Are we providing security end-to-end ?



IPv6 IPsec WishList

- Common Terminology
- Interoperable Defaults
 - RFC 4308 was a good start but needs to be updated
- Interoperability Tests
 - Both transport and tunnel mode
 - Mobility scenarios
- API Standards
- Repeatable performance data



Pretty Good IPsec Policy

- IKE Phase 1 (aka ISAKMP SA or IKE SA or Main Mode)
 - 3DES (AES-192 if both ends support it)
 - Lifetime (480 min = 28800 sec)
 - SHA-1
 - DH Group 14 (aka MODP# 14)
- IKE Phase 2 (aka IPsec SA or Quick Mode)
 - 3DES (AES-192 if both ends support it)
 - Lifetime (60 min = 3600 sec)
 - SHA-1
 - PFS 2
 - DH Group 14 (aka MODP# 14)



Routers: Configuring IPsec

- For IPv6, consider using transport mode between routers and syslog servers, tftp servers, snmp servers, etc.
- Document for Cisco IPv6 IPsec configuration:
 - http://www.lseltd.com/univercd/cc/td/doc/product/software/ ios123/123cgcr/ipv6_c/v6_ipsec.pdf
- Document for Juniper IPsec configuration:
 - http://www.pacificbroadband.com/techpubs/software/junos/ junos83/feature-guide-83/html/fg-ipsec13.html#1139838



Latest IETF Work related IPv6 Security

- CPE Device Issues / Concerns
 - draft-ietf-v6ops-cpe-simple-security-12.txt
 - draft-ietf-v6ops-ipv6-cpe-router-07.txt
- Router Advertisements
 - Draft-ietf-v6ops-rogue-ra-02.txt
 - draft-ietf-v6ops-ra-guard-08.txt
- SeND / CGI
 - draft-ietf-savi-send-03.txt
 - RFC 5909 (security ND proxy problem statement)
 - draft-ietf-csi-hash-threat-09
 - Draft-ietf-csi-proxy-send-04.txt
 - Draft-ietf-csi-send-cert-06.txt
 - Draft-ietf-csi-dhcpv6-cgs-ps-04.txt



Latest IETF Work related IPv6 Security

Tunneling Protocols

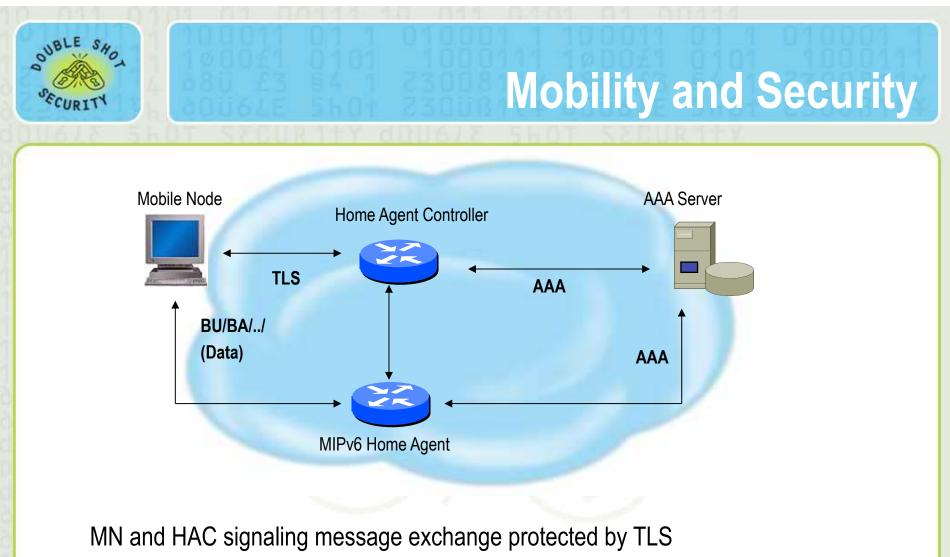
- draft-gont-6man-teredo-loops-00.txt
- draft-ietf-v6ops-tunnel-loops-00.txt
- draft-ietf-v6ops-tunnel-security-concerns-02.txt

General

- draft-gont-6man-flowlabel-security-00.txt
- draft-ietf-6man-node-req-bis-05
 - IPsec from 'MUST' to 'SHOULD'

IPsec

RFC 5739 (IPv6 Configuration in IKEv2)



Security Association between MN and HAC must not be tied to CoA of the MN HAC, HA and AAA Server are logically separate entities that can be combined



IPv6 Security Summary

- Don't break existing IPv4 network
- Securing IPv6
 - Addressing infrastructure needs careful thought
 - Go native where possible to avoid tunnels being used for malicious behavior that's hard to track
 - Use simple initial controls when getting started with IPv6
 - Vty access-lists
 - Sanity check filters on ingress/egress interfaces
- Do NOT blindly mimic IPv4 security architecture
 - Feature parity not necessarily what you want